Conference Call and Webcast

Discussion of First Quarter 2010 Results



May 5, 2010

NASDAQ: TDSC - www.3dsystems.com

Participants

- ☐ Amanda MolbertCoordinator, Investor Relations
- □ Abe Reichental President & Chief Executive Officer
- □ Damon GregoireVice President & Chief Financial Officer
- Bob GraceVice President & General Counsel




Welcome Webcast Viewers

- ☐ To listen to the conference via phone and to ask questions during our Q&A session, please dial:
 - 1-888-336-3485 in the United States
 - 1-706-634-0653 from outside the United States
 - Participant Code: 70048832



Forward-Looking Statements

Certain statements made in this presentation that are not statements of historical or current facts are forward-looking statements within the meaning of the Private Securities Litigation Reform Act of 1995. Forward-looking statements may involve known and unknown risks, uncertainties and other factors that may cause the actual results, performance or achievements of the company to be materially different from historical results or from any future results expressed or implied by such forward-looking statements. In addition to statements which explicitly describe such risks and uncertainties, readers are urged to consider statements in the future or conditional tenses or that include the terms "believes," "belief," "estimates," "expects," "intends," "anticipates" or "plans" to be uncertain and forward-looking. Forward-looking statements may include comments as to the company's beliefs and expectations as to future events and trends affecting its business. Forward-looking statements are based upon management's current expectations concerning future events and trends and are necessarily subject to uncertainties, many of which are outside the control of the company. The factors stated under the headings "Forward-Looking Statements," "Cautionary Statements and Risk Factors," and "Risk Factors" that appear in the company's periodic filings with the Securities and Exchange Commission, as well as other factors, could cause actual results to differ materially from those reflected or predicted in forward-looking statements.





Operating Results

Abe Reichental, President & CEO



First Quarter 2010 Overview

- Improved business conditions resulted in revenue growth from all revenue buckets.
- We expanded gross margin and lowered operating expenses driven in part by our ongoing operational and quality improvements.
- We continued to expand our 3Dproparts[™] service organically and through acquisitions.
- We believe that our marketplace conditions have stabilized.
- We expect to be able to preserve and expand the operating leverage in our P&L.

Our improved performance resulted in \$2.0 million net income.



Financial Review

Damon Gregoire, Vice President & CFO



First Quarter 2010 Operating Results

(\$ Millions except per share amounts)

First Quarter				
Operating Results	2010	2009	% Change Favorable (Unfavorable)	
Revenue	\$ 31.6	\$ 24.0	32%	
Gross Profit	\$ 14.3	\$ 10.5	37%	
% of Revenue	45%	44%		
Operating Expenses	\$ 11.7	\$ 12.1	3%	
% of Revenue	37%	50%		
Net Income (Loss)	\$ 2.0	(\$2.1)	NM	
Depreciation & Amortization	\$ 1.5	\$ 1.6	6%	
% of Revenue	5%	7%		
Fully Diluted Earnings (Loss) Per Share	\$0.09	(\$0.09)	NM	



Factors Shaping First Quarter Results

(\$ Millions)

Q1-10 vs. Q1-09 Revenue Growth				
	<u>2010</u>	<u>2009</u>	<u>Growth</u>	<u>% Growth</u>
Systems	\$8.8	\$4.9	\$3.9	81%
Materials	13.6	10.6	3.0	28%
Services	9.2	8.5	0.7	8%
Total	31.6	24.0	7.6	32%

- □ Systems revenue in Q1 2010 consisted of:
 - □ 25% large-frame systems (9% in Q1 2009)
 - **21% mid-frame systems (37% in Q1 2009)**
 - □ 54% 3-D printers (54% in Q1 2009)
- Services revenue includes:
 - □ Maintenance and warranty contract revenue
 - □ Sales of system upgrades
 - Installation of and training on machines
 - □ 3Dproparts[™] sales



Healthcare Solutions First Quarter Revenue

- Healthcare Solutions represented 12% of total revenue.
- Recurring revenue from materials and services amounted to 68% of total Healthcare Solutions revenue.
- Healthcare Solutions revenue consists of sales of systems, materials and services into:
 - ☐ Hearing aid applications,
 - Dental applications,
 - Medical device applications and
 - Other healthcare applications.
- Given its early development stage, Healthcare Solutions revenue may fluctuate due to timing of Production Systems sales within a reporting period.

Recurring materials and services revenue amounted to 68% of total Healthcare Solutions sales.



Factors Shaping First Quarter Results

(\$ Millions)

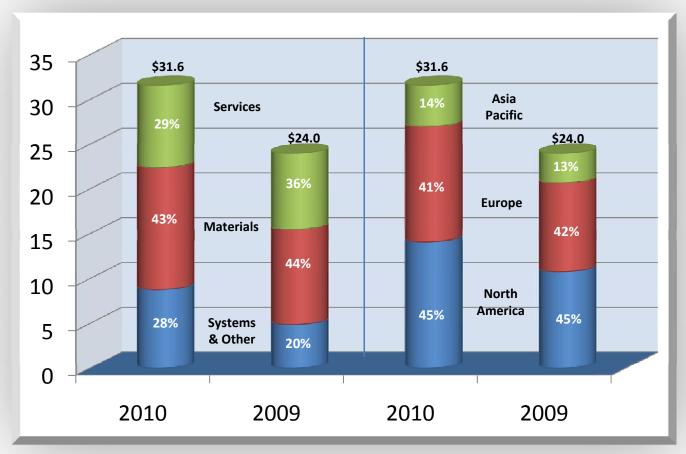
	Q1-09	Q2-09	Q3-09	Q4-09	Q1-10
Total Operating Expenses	\$ 12.1	\$ 11.7	\$ 11.2	\$ 11.7	\$ 11.7
Gross Profit Margin	44%	44%	45%	44%	45%
Cash	\$ 23.4	\$ 24.0	\$ 24.0	\$ 24.9	\$ 26.6
Inventory	\$ 19.9	\$ 19.1	\$ 20.3	\$ 18.4	\$ 20.3

- ☐ Gross margin and operating expenses both improved compared to the first quarter of 2009.
- □ Net income of \$2.0 million included \$1.8 million of non-cash expenses.
- □ Cash position improved from the previous quarter to \$26.6 million, even after funding our acquisition of Moeller Design.
- □ Inventory increased due in part to the timing of sales and revenue recognition at quarter-end.



First Quarter Revenue Composition by Category and Region

(\$ Millions)



Recurring revenue represents nearly three-quarters of total revenue.



First Quarter 2010 Gross Profit and Margin

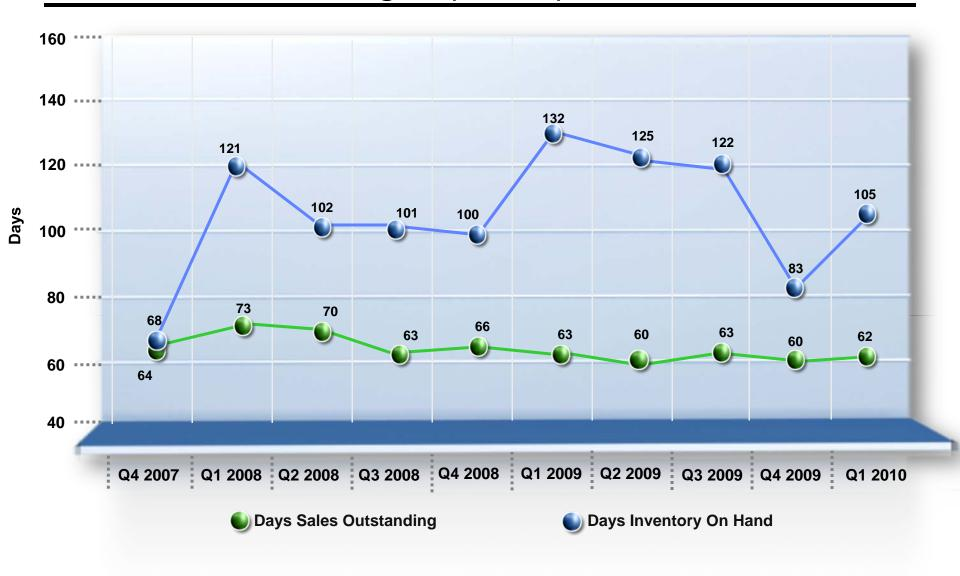
	First Quarter 2010		First Quarter 2009		Yr-Yr %	
	\$ Millions	% Revenue	\$ Millions	% Revenue	\$	Margin
Systems	\$ 3.1	36%	\$ 0.9	18%	268%	105%
Materials	\$ 8.3	61%	\$ 6.7	63%	23%	(4%)
Services	\$ 2.9	32%	\$ 2.9	34%	0%	(8%)
TOTAL	\$ 14.3	45%	\$10.5	44%	37%	4%

Systems gross profit margin benefited from:

- ☐ The continued favorable impact of operational and cost improvements and
- □ Better overhead absorption over a larger revenue base.



First Quarter Working Capital Update





First Quarter Working Capital Update

(\$ Thousands)

Inventory			
Balance at 12/31/09	\$ 18,378		
Q1 2010 Increase	1,900		
Balance at 3/31/10	\$ 20,278		

Cash			
Balance at 12/31/09	\$ 24,913		
Q1 2010 Increase	1,723		
Balance at 3/31/10	\$ 26,636		



Progress & Outlook

Abe Reichental, President & CEO



Nasdaq:TDSC - www.3dsystems.com

Recent Developments



- We launched the ProJet[™] MP 3000 dental production system.
- We continued to expand our 3Dproparts[™] services by:
 - Acquiring MoellerDesign (Q1 2010)
 - Acquiring Design
 Prototyping
 Technologies (Q2
 2010)



Growth Drivers

- We entered the second quarter of 2010 with a strong sales funnel.
- We expect sales of our expanding lineup of 3-D printers to continue to grow, helped by our V-Flash® and new ProJet™ printers.
- We are pleased with the progress we are making on 3Dproparts™ and expect to continue to grow this activity globally.
- We expect sales of our Healthcare Solutions to increase, benefiting from our expanding portfolio and technology leadership.





Revenue Outlook

- We are optimistic about our ability to continue to make progress even though economic conditions remain uncertain.
- We expect continued revenue growth during 2010 given our strengthened portfolio of products and services.
- We expect 3Dproparts™ revenue to reach 15-20% of our ongoing total revenue by the end of 2010 from continued organic growth and through additional strategic acquisitions globally.

We expect to benefit competitively from our new products and expanded services portfolio and stronger financial position.



Gross Profit and Operating Expenses Outlook

- □ We expect our gross profit margin to remain stable despite:
 - Potential adverse systems mix in favor of lower margin printers and integration period of acquired businesses and
 - Continued negative 2-4 percentage point drag from V-Flash® through the first half of 2010.
- We expect SG&A to be in the range of **\$27.5-31.5 million** for the remainder of 2010:
 - Inclusive of our anticipated litigation expenses as we currently understand them and
 - □ Increased operating costs associated with 3Dproparts[™] acquisitions we made thus far.
- We expect R&D spending for the remainder of 2010 to be in the range of \$7.5-9.0 million while keeping pace with our planned new product introductions.

We believe that we can further enhance our operational effectiveness and optimize our operating costs.



20

Bottom Line

- Our sales funnel remains robust.
- Our Parts, Printers and Production Systems are expected to generate increased OEM demand.
- Our business model is built around significant, recurring revenue components that generate improved contribution margins.

We remain committed to our long-term growth objectives and confident in our ability to provide value to our customers and stockholders.



Q&A Session

Out of respect for other conference call participants, please ask one question and then return to the queue to ask additional questions.

Please direct all questions through the teleconference portion of this call.

To ask questions:

• Phone: 1-888-336-3485

• International: 1-706-634-0653

• Participant code: 70048832



Thank You for Participating



Replay available at www.3dsystems.com/ir